





Technical Et _____ Safety Features



Dimensions

Length: 29.53m / 96.9 ft Beam: 6.6m / 21.7 ft

> Performance

Cruising Speed 10 knots

(>) Electric Power


110V and 220V

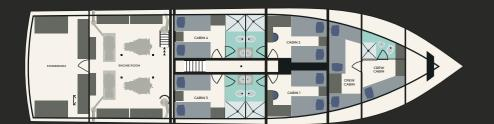
Operation and Comsuption

Tenders 2 X PUMAR (with 25 hp four stroke outboards)
Generators 2 ISUZU 60 KW 110/220 V AC, 60 Hz

Capacity


Diving itinerary: 14 pax + 2 diving guides Naturalist itinerary: 16 pax





LOWER DECK

Salvage and Security Equipment



- Two life rafts (25 persons each)
- Smoke and fire alarms throughout
- 406 MHz EPIRB
- 9 GHz Radar Responder
- Automatic fire extinguishing system in engine room.
- Lifejackets for guests + crew

- Fire extinguishers
- Lifebuoys 9mm
- Smoke detectors in rooms and social areas
- Designated charging stations
- Emergency Alarm system