


BONITA YACHT Galapagos Cruises

davide guglielmi contemporary art of travel


#collectingmoments







Technical Et ____Safety Features



Dimensions

Length: 31.50 mts / 101.70 ft Beam: 10.50 mts / 34.44 ft

> Performance

Cruising speed: 9 knots

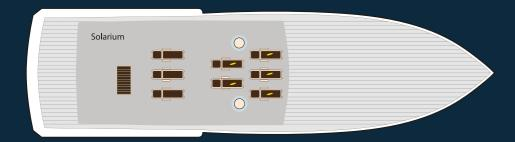
Capacity

16 passengers 8 crew members + 1 bilingual guide

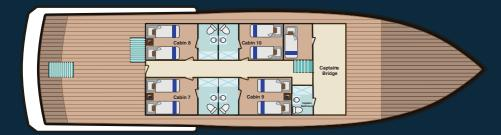
> Operation and consumption

Motor: 2 Caterpillar 8 cylinder motors Electric power: 110V and 220V

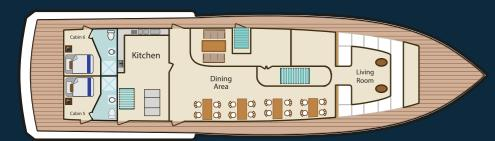
Deck Plan



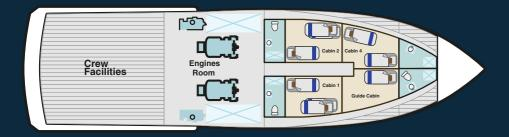
SUNDECK



UPPER DECK



MAIN DECK



LOWER DECK

Salvage andf _____ Security Equipment

We are responsible for everybody on board, that is why safety is our top priority matter.



- 6 lifebuoys
- 2 survival rafts, 15 passengers each
- 30 life jackets for passengers
- 20 life jackets for crew
- Flare gun, hand lights, smoke signals and other SOS visual signals

- Fire detectors and complete fire protection system
- Fire hoses
- CO2 extinguishers
- External automated defibrillator
- Fire suits